

NAKAMOTO.GAMES

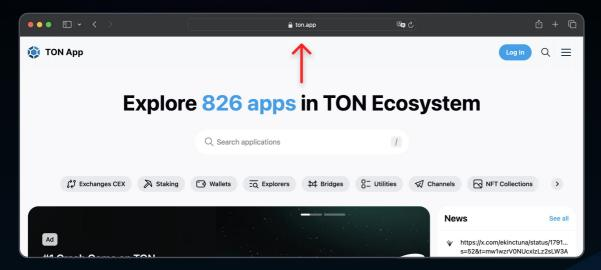
Nakamoto Games is the first GameFi platform designed to offer over 200 fun and profitable games to 800 million users via Telegram. Our innovative vision aims to build a future that benefits society by creating the best gaming experiences. Connect to the MultiChainWallet-supported Telegram bot, @NakaGamesBot, to manage your assets seamlessly. Enjoy the excitement and profitability, similar to a mobile app experience.



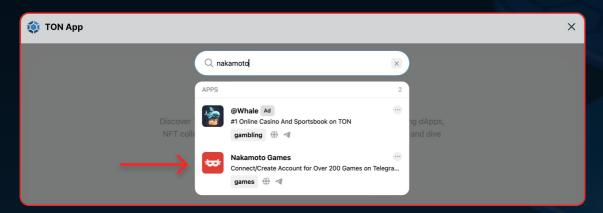
WITING

How to Access NakaGamesBot

Step 1: Visit ton.app

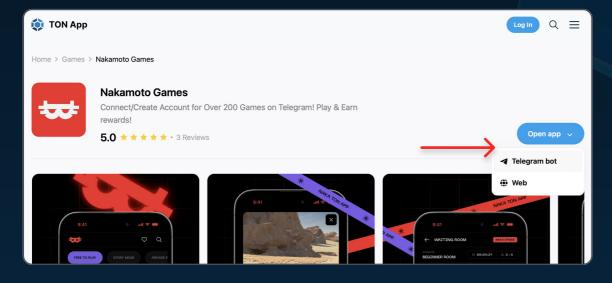


Step 2: Search for NakamotoGames in the search section.



Step 3: Open NakaGamesBot on Telegram.

Alternatively, you can directly access it by typing @NakaGamesBot in the Telegram app.





How to Connect to NakaGamesBot

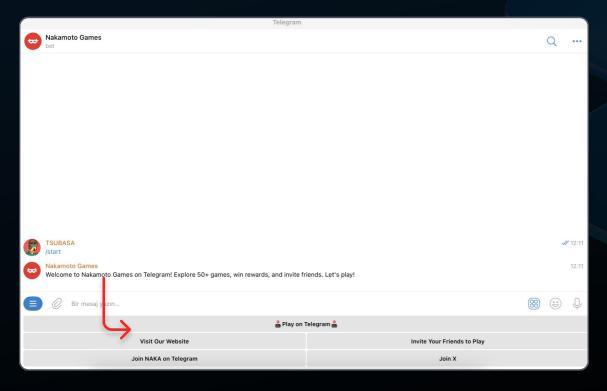
Step 1: Start on Telegram

Open Telegram and click "START" on NakaGamesBot.



Step 2: Create an Account

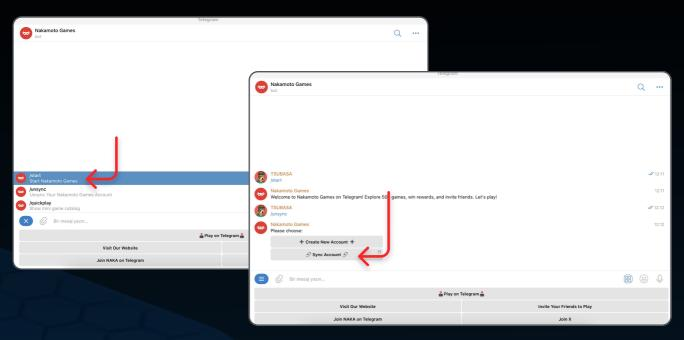
Sign up on the Nakamoto. Games website using your email. Refer to the <u>how-to guide</u> for detailed instructions.



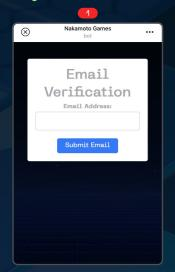
NAKAMOTO GAMES ** NAKAMOTO GAMES

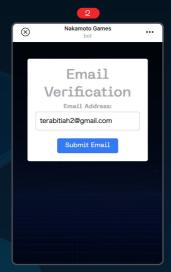
*

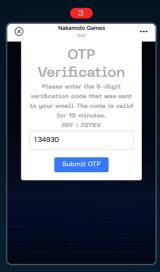
Step 3: Sync Your Account



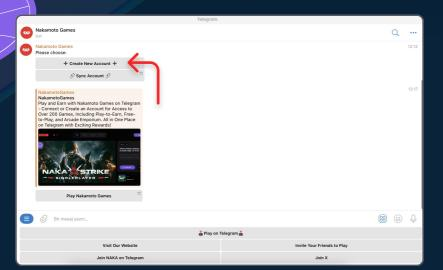
Enter your email address, log in with the code sent to your email, and complete the sync.







Note: You can also log in by creating a new account and continuing with just the ID.



How to play and How to earn

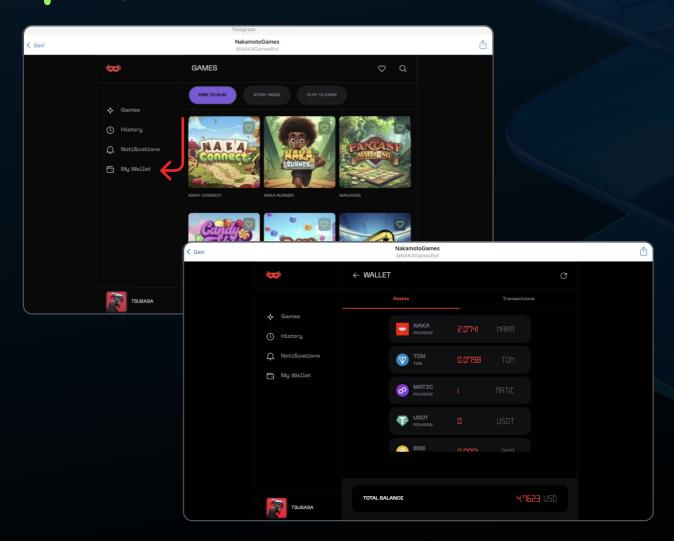
Nakamoto Games offers Free To Play, Story Mode, and Play To Earn categories.

- Free To Play: Play for free and potentially earn big profits through events and tournaments.
- Story Mode: Enjoy sustainable entertainment by unlocking new levels. No earnings are possible in this mode.
- Play To Earn: Deposit funds, play games, and earn rewards.

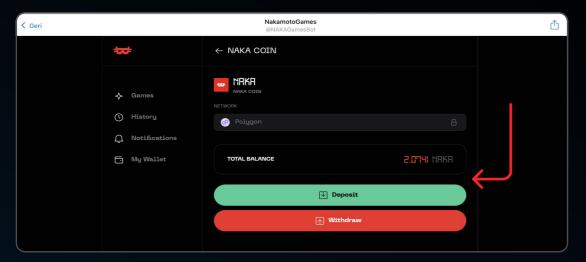
Steps to Play and Earn

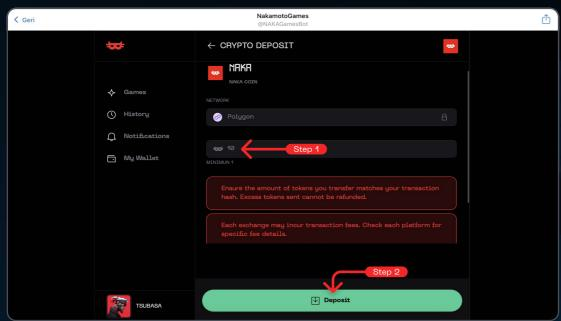
Step 1: Deposit Funds

Go to "My Wallet" and select the coin you wish to deposit.

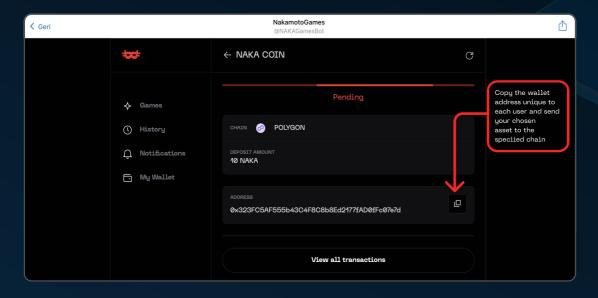


Click "Deposit," specify the amount, and confirm the deposit.



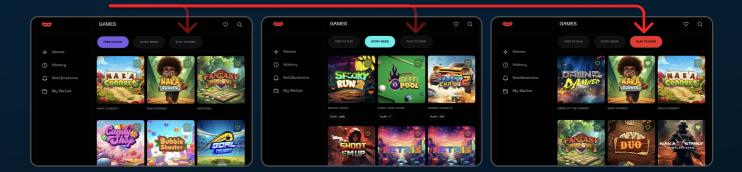


Send the specified amount to your unique wallet address.

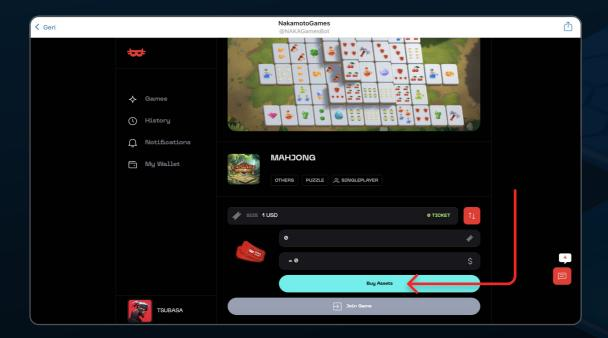


Step 2: Play Games

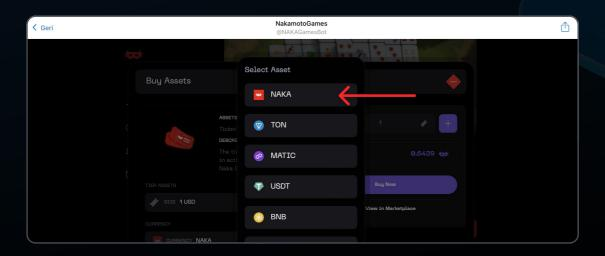
After depositing, go to PlayToEarn.

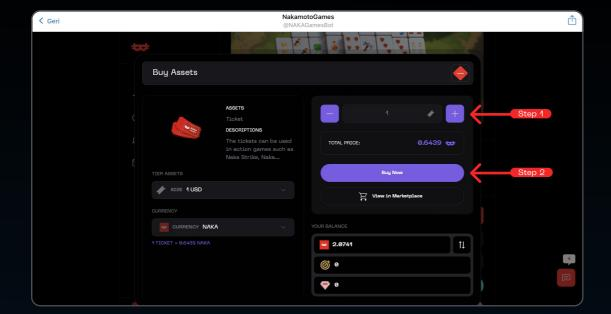


Select the game you want to play and click "Buy Now."

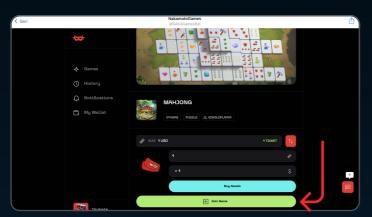


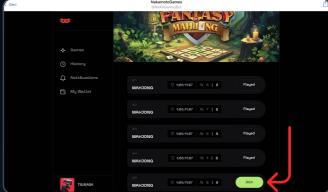
Choose the coin you want to use for the purchase and complete your transaction.





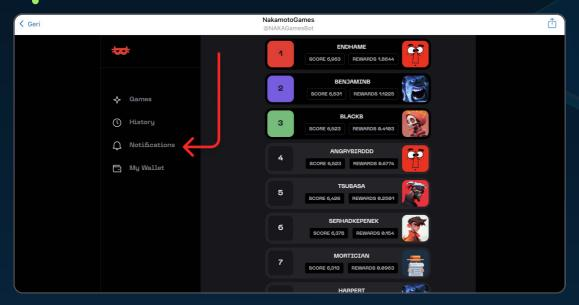
Click "Join Game" and select a lobby to start playing.





Step 3: Receive Rewards

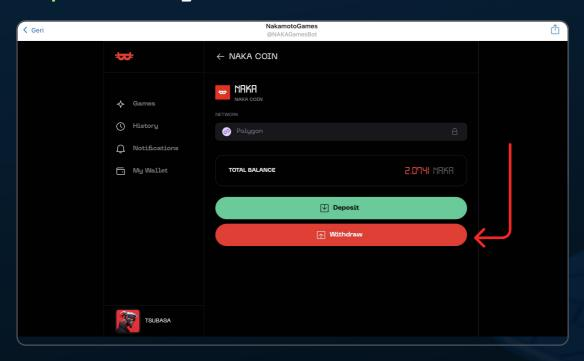
After playing, click "Notifications" to check your rewards upon lobby completion or user challenges.



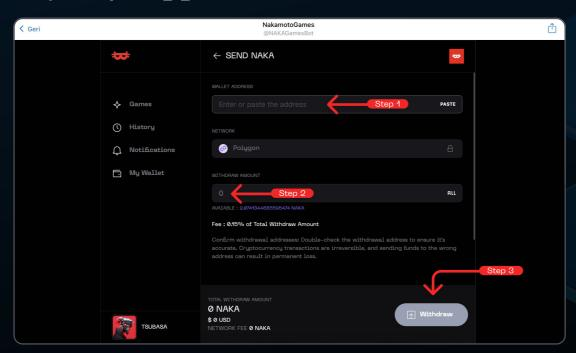
Rewards and Asset Withdrawal

To withdraw your rewards:

Step 1: Go to "My Wallet."

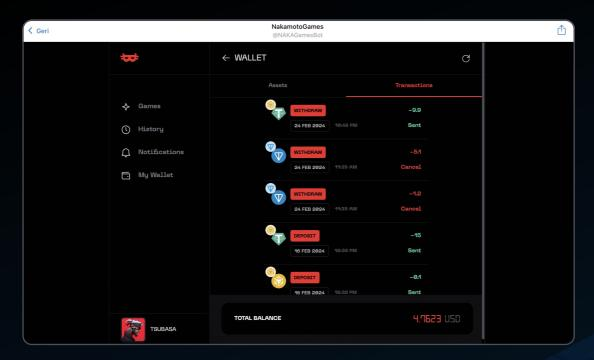


Step 2: Specify your withdrawal address and amount.



Step 3: Withdraw your assets immediately.

Step 4: Track your transfers in the "Transactions" section.



Additional Features

You can edit your profile and access more settings and links by clicking on your profile picture.

